### MONTHLY FINANCIAL SUMMARY

FISCAL YEAR 2023-24 (Oct)

	Original Budget Revenues	Collected YTD	% Collected of Annual
Student Based	\$ 120,675,462	\$ 59,362,420	49.2%
State Funding	130,846,521	44,137,350	33.7%
Other Revenues	8,119,213	2,414,721	29.7%
Total Revenues	\$ 259,641,196	\$ 105,914,491	40.8%

	Original Budget Expenditures	Expended YTD	% Expended of Annual
Salaries	\$ 211,956,461	\$ 63,469,368	29.9%
Current Expense	42,988,010	14,109,945	32.8%
Capital Outlay	4,696,725	1,126,129	24.0%
Total Expenditures	\$ 259,641,196	\$ 78,705,442	30.3%

Financial Health Indicators	
Rev. Projected Year End	\$263.5M
Exp. Projected Year End <sup>1</sup>	\$269.6M
Projected College Fund Balance	\$52.3M
Projected Fund Balance as %	13.8%
Notes: 1) Excludes year-end net pension and accrued leave adjustments. Includes \$10M of spending plan expenditures.	

# VALENCIACOLLEGE

		REVENU	JES						
	Or	iginal Budget	Y	TD FY2023-24	% Collected	YTD FY2022-23		Year over Year	
Student Based:									
Credit Tuition	\$	76,685,558	\$	36,725,163	48%	\$	33,950,160	\$	2,775,003
Non-Credit Tuition	\$	14,344,471	\$	6,614,068	46%	\$	5,587,267	\$	1,026,801
Student Fees	\$	15,841,164	\$	7,195,520	45%	\$	6,472,018	\$	723,502
Out of State Fees	\$	13,804,269	\$	8,827,669	64%	\$	7,655,931	\$	1,171,738
State Funding:						1			
State Support - CCPF Recurring	\$	110,910,360	\$	36,970,028	33%	\$	30,590,489	\$	6,379,539
State Support - CCPF NonRecurring	\$	-	\$	-	0%	\$	-	\$	-
State Support - Special Appropriation	\$	1,681,828	\$	840,914	50%	\$	-	\$	840,914
State Support - Lottery, License Tag	\$	18,254,333	\$	6,326,408	35%	\$	5,694,473	\$	631,935
Other Revenue:									
Indirect Cost Recovered	\$	105,305	\$	101,932	97%	\$	387,919	\$	(285,987)
Other Revenue - Transfer, Interest, Rent, Contract, Misc	\$	8,013,908	\$	2,312,789	29%	\$	837,127	\$	1,475,662
Total Revenue	\$	259,641,196	\$	105,914,491	41%	\$	91,175,383	\$	14,739,108

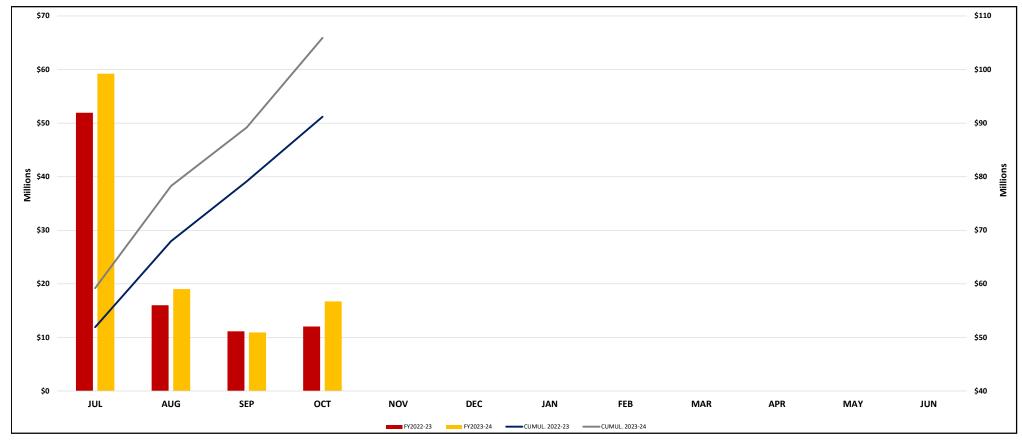
		EXPENDIT	URE	S					
	Or	iginal Budget	YT	D FY2023-24	% Expensed	YT	D FY2022-23	Ye	ar over Year
Personnel Expenses:									
Salaries & Wages	\$	165,078,941	\$	49,725,147	30%	\$	47,196,461	\$	(2,528,686)
Fringe Benefits	\$	34,178,115	\$	8,715,435	26%	\$	7,762,718	\$	(952,717)
Other Taxable Benefits	\$	18,347,776	\$	5,028,786	27%	\$	4,326,136	\$	(702,650)
Expense Suspense Accounts	\$	-	\$	-	0%	\$	-	\$	-
Personnel Expense Contingency	\$	(5,648,371)	\$	-	0%	\$	-	\$	-
Total Personnel	\$	211,956,461	\$	63,469,368	30%	\$	59,285,315	\$	(4,184,053)
Other Expenses:									
Other Services & Expenses	\$	9,203,497	\$	4,391,400	48%	\$	3,713,583	\$	(677,817)
Utilities & Communications	\$	5,940,594	\$	2,042,288	34%	\$	1,933,593	\$	(108,695)
Contractual Services	\$	14,246,445	\$	3,211,066	23%	\$	3,428,335	\$	217,269
Materials & Supplies	\$	13,470,899	\$	4,463,022	33%	\$	4,278,737	\$	(184,285)
Scholarships & Waivers	\$	126,575	\$	2,170	2%	\$	15	\$	(2,155)
Interest on Capital Debt	\$	-	\$	-	0%	\$	-	\$	-
NonPersonnel Expense Contingency	\$	-	\$	-	0%	\$	-	\$	-
Payment on Debt	\$	-	\$	-	0%	\$	-	\$	-
Transfers Out	\$	-	\$	-	0%	\$	-	\$	-
Total Direct Expenditures and Transfers	\$	42,988,010	\$	14,109,945	33%	\$	13,354,262	\$	(755,683)

CAPITAL OUTLAY											
	O	riginal Budget	۲۲	D FY2023-24	% Expensed	YT	D FY2022-23	Ye	ar over Year		
Capital Expenditures	\$	4,696,725	\$	1,126,129	24%	\$	785,345	\$	(340,785)		
Total Capital Expenditures	\$	4,696,725	\$	1,126,129	24%	\$	785,345	\$	(340,785)		
Total All Expenses	\$	259,641,196	\$	78,705,442	30%	\$	73,424,922	\$	(5,280,521)		
Total Revenues Less Expenses and Transfers	\$	-	\$	27,209,049		\$	17,750,462	\$	9,458,587		

# VALENCIACOLLEGE


### **REVENUES MONITOR**

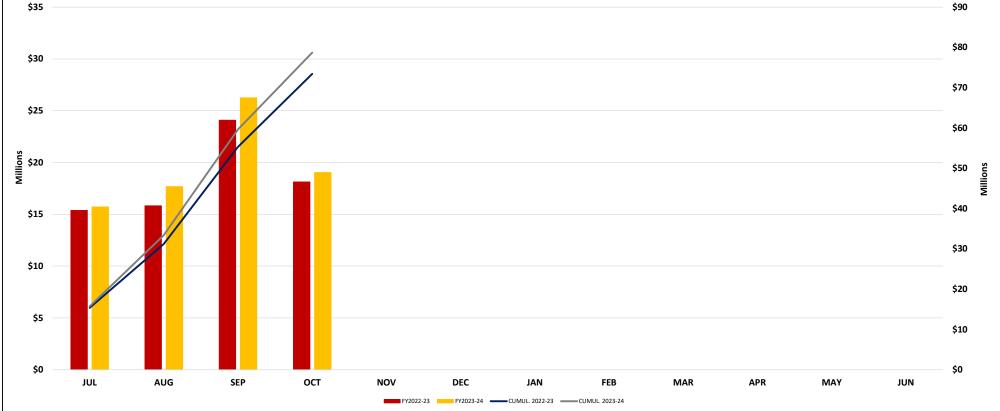




# VALENCIACOLLEGE

### EXPENSE MONITOR





#### VALENCIA COLLEGE SUMMARY OF MAJOR CONSTRUCTION PROJECT FUNDING AS OF October 31, 2023

	1			Funding	Restricted	Funding	Local F	unding	Student Tuition		L
Project Description	Estimated Completion Date	Estimated Completion Cost	Capital Outlay & Debt Service (CO&DS)	Public Education Capital Outlay (PECO)	Grants	Gifts & Other Capital Proceeds	Unrestricted Fund Transfer	Auxiliary Fund Transfer	Capital Improvement Fee	Total Funded PTD	Remaining Funding Required
Osceola Robotics Tech Program Space Renovation (2)	October 2023	\$3,757,021			3,757,021					3,757,021	-
CW Network Hardware Refresh	April 2024	\$5,000,000					5,000,000			5,000,000	-
CW Network Security Upgrade	April 2024	\$1,500,000					1,500,000			1,500,000	
Collegewide Signage	August 2024	\$1,235,506							1,235,506	1,235,506	
Downtown Phase II Design Planning	December 2024	\$50,000	-					-	50,000	50,000	
Collegewide General Repairs & Renovation	June 2024	\$5,500,000			-				5,500,000	5,500,000	
Horizon West Southwest Campus Site Planning	July 2024	\$300,000							300,000	300,000	
School of Public Safety Expansion Planning	August 2026	\$55,900							55,900	55,900	
Poinciana Solar (3)	August 2024	\$1,300,000			500,000	493,475			306,525	\$1,300,000	
West AHS Building Envelope (5)	August 2024	\$550,000							550,000	\$550,000	
Downtown Event Center Remodel	August 2024	\$1,300,000							1,300,000	\$1,300,000	
Osceola Landscape Shade Canopy	October 2024	\$900,000							900,000	\$900,000	
East Buildings 1 & 2 Roof Replacement	October 2023	\$2,200,000	2,200,000						-	\$2,200,000	
West Building 10 Space Renovations	December 2024	\$1,800,000							1,800,000	\$1,800,000	-
Collegewide Strategic Facilities Planning	December 2024	\$300,000							300,000	\$300,000	-
West Building 2 Roof (4)	June 2025	\$900,000	900,000							\$900,000	-
West Building 1 Roof (4)	June 2025	\$900,000	900,000							\$900,000	-
Collegewide Deferred Maintenance (1)	December 2025	\$17,571,279			17,571,279				-	\$17,571,279	-
Lake Nona Campus Building 2 Planning	January 2026	\$5,000,000		5,000,000						\$5,000,000	
		TOTALS	\$ 4,000,000	\$ 5,000,000	\$ 21,828,300	\$ 493,475	\$ 6,500,000	\$-	\$ 12,297,931	\$50,119,706	\$-

#### CONSTRUCTION PROJECTS BY FUNDING SOURCE

NOTES:

(1) The deferred maintenance appropriation from State of Florida is a pass thru of the Federal Coronavirus State and Local Fiscal Recovery Funds (SLFRF) award which requires adherence to Federal grant guidelines. (2) Florida Department of Economic Opportunity (DEO) Florida Job Growth Workforce grant.

(3) United States Department of Housing and Urban Development grant.

(d) Availing additional appropriate PECO State funds to start project. If PECO funding not provided by 2024-25 fiscal year then CO&Ds will be used as an alternate funding source.
(5) West AHS Building Renovation was not included on CIP due to original estimated cost below threshold for Board Approval.

#### VALENCIA COLLEGE SUMMARY OF MAJOR CONSTRUCTION PROJECT EXPENDITURES AS OF October 31, 2023

### CONSTRUCTION PROJECTS EXPENDITURES AND COMMITMENTS BY CAPITAL ASSET CLASS

			Maintenan	ce & Repairs	Renovation	& Remodeling	Bui	lding	Structures &	Improvements	
Project Description	Estimated Completion Date	Total Funded PTD	Expenditures	Commitments	Expenditures	Commitments	Expenditures	Commitments	Expenditures	Commitments	Uncommitted Balance
Osceola Robotics Tech Program Space Renovation	October 2023	\$3,757,021			2,704,094	123,505					\$929,422
CW Network Hardware Refresh	April 2024	\$5,000,000			4,399,694	372,582					\$227,724
CW Network Security Upgrade	April 2024	\$1,500,000			1,115,246	379,536					\$5,218
Collegewide Signage	August 2024	\$1,235,506							381,200	157,954	\$696,352
Downtown Phase II Design Planning	December 2024	\$50,000			-	-					\$50,000
Collegewide General Repairs & Renovation	June 2024	\$5,500,000	2,410,027	2,031,643							\$1,058,330
Horizon West Southwest Campus Site Planning	July 2024	\$300,000					21,500	-			\$278,500
School of Public Safety Expansion Planning	August 2026	\$55,900					13,800	-			\$42,100
Poinciana Solar	August 2024	\$1,300,000			108,173	28,133					\$1,163,695
West AHS Building Envelope (5)	August 2024	\$550,000			-	-			-	525,591	\$24,409
Downtown Event Center Remodel	August 2024	\$1,300,000			47,869	_					\$1,252,131
Osceola Landscape Shade Canopy	October 2024	\$900,000							94,698	36,053	\$769,250
East Buildings 1 & 2 Roof Replacement	October 2023	\$2,200,000			1,979,996	32,036					\$187,967
West Building 10 Space Renovations	December 2024	\$1,800,000			41,500	127,000					\$1,631,500
Collegewide Strategic Facilities Planning	December 2024	\$300,000					44,524	243,028			\$12,448
West Building 2 Roof	June 2025	\$900,000			9,130	49,420					\$841,450
West Building 1 Roof	June 2025	\$900,000			-						\$900,000
Collegewide Deferred Maintenance	December 2025	\$17,571,279	702,741	5,156,128							\$11,712,409
Lake Nona Campus Building 2 Planning	January 2026	\$5,000,000			-	-			-		\$5,000,000
	TOTALS	\$50,119,706	\$3,112,769	\$7,187,772	\$10,405,701	\$1,112,212	\$79,824	\$243,028	\$475,898	\$719,598	\$26,782,905

PTD CONSTRUCTION PROJECTS SUMMARY									
Revenues (Total Funded)	\$50,119,706								
Expenditures	\$14,074,192								
Actual Fund Balance	\$36,045,514								
Commitments (Purchase Orders)	\$9,262,610								
Uncommitted Fund Balance	\$26,782,905								

# VALENCIA COLLEGE SUMMARY OF DEFERRED MAINTENANCE PROJECTS AS OF October 31, 2023

# IMPORTANT DATES

December 31, 2024 - All funds must be fully **encumbered** December 31, 2026 - All funds must be fully **expended** 

Project Title	Estimated Completion Date	Current Appropriation	Encumbrances	Expenditures	Available Balance
Osceola Chiller 2 & 3 Range Extenders	December 2023	61,279	-	55,906	5,373
New Elevator Code Upgrades	December 2023	280,000	23,454	222,813	33,733
East Chiller 1 Refurbish	June 2024	300,000	289,481	-	10,519
West Chillers 1 & 4 Refurbish	June 2024	500,000	559,852	-	(59,852)
Water Softener Upgrades for Chilled Water Systems	June 2024	430,000	396,122	76,178	(42,300)
OIT Backup Power Upgrades & Physical Security	June 2024	1,500,000	36,554	122,376	1,341,071
Irrigation Main Line Replacement	June 2024	500,000	-	-	500,000
West Buildings 1, 2 & SSB AHU Outside Air Replacement	August 2024	830,000	963,998	-	(133,998)
West & East Cooling Tower Replacement	August 2024	2,000,000	2,473,799	82,136	(555,935)
West & East Roadway and Parking Lot Resurfacing	August 2024	2,520,000	69,800	-	2,450,200
West Storm Drainage	August 2024	250,000	-	-	250,000
East AHU Replacements	December 2025	3,900,000	-	-	3,900,000
Commissioning of Mechanical Systems & Test/Balance	December 2025	1,000,000	343,069	56,151	600,780
West & East ADA Restroom Renovations	December 2025	3,500,000	-	87,182	3,412,818
	TOTALS	\$ 17,571,279	\$ 5,156,128	\$ 702,741	\$ 11,712,409

### SUMMARY OF INVESTMENT RESULTS VALENCIA COLLEGE FY 2023-24 (ALL FUNDS)

### SUMMARY OF INVESTMENT RESULTS VALENCIA COLLEGE FY 2022-23 (ALL FUNDS)

FISCAL YE	FISCAL YEAR 2023-24 REVENUE/RATES OF RETURN											
Period		Interest Income	Annual Interest Income %	Principal Invested (3)								
July	\$	486,018	5.390%	\$ 106,589,060								
August		505,031	5.580%	107,094,091								
September		499,501	5.590%	117,593,593								
October		559,742	5.600%	118,153,334								
November												
December												
January												
February												
March												
April												
May												
June												
TOTAL	\$	2,050,293	5.540%	\$ 112,357,519								

	FISCAL	YEAR	2022-23	REVENUE/RA	١TE	ES OF RETURN	
				Annual			Average
	Interest	Di	vidend	Interest		Unrealized	Principal
Period	Income	Inc	ome (4)	Income %		Gain/Loss (4)	Invested
July	\$ 95,309	\$	19,792	1.130	)%	\$ 59,729	\$ 122,215,614
August	141,201		23,755	1.536	\$%	(104,273)	128,882,271
September	176,067		25,507	1.847	'%	(181,469)	130,942,232
October	247,792		26,489	2.769	9%	(61,725)	118,844,999
November	298,249		94,083	3.940	)%	64,447	120,341,493
December	358,796		15,816	4.300	)%	-	123,623,249
January	388,591		-	4.550	)%	-	127,320,176
February	398,384		-	4.770	)%	-	132,768,323
March	438,620		-	4.840	)%	-	124,526,449
April	417,070		-	5.060	)%	-	124,247,730
May	467,128		-	5.230	)%	-	123,342,938
June	455,499		-	5.152		-	131,633,611
TOTAL	\$ 3,882,705	\$	205,441	3.760	)%	\$ (223,290)	\$ 125,724,090

ANNUAL RATES OF RETURN AS OF 10/31/2023										
1 Yr Treasury	SBA									
5.44%	5.60%									

INVESTMENT MIXTURE AS OF 10/31/2023												
B of A (1)	SBA (2)	TOTAL										
8.7%	91.3%	100.0%										

CASH HOLDINGS AS OF 10/31/2023											
B of A SBA TOTAL											
\$11,239,879	\$118,153,334	\$129,393,214									

INTEREST ALLOCATION BY FUND TYPE FY 2023-24														
		Auxiliary	Quasi	Student										
	General Fund	Fund	Endowment	Endowment	Plant Fund									
Oct \$	\$366,502	\$55,798	\$30,849	\$21,075	\$85,519									
Oct %	65.5%	10.0%	5.5%	3.8%	15.3%									
YTD \$	\$1,333,288	\$207,777	\$115,972	\$78,162	\$315,094									
YTD %	65.0%	10.1%	5.7%	3.8%	15.4%									

### Footnotes:

(1) Bank of America Business Checking Account, State of Florida Qualified Public Depository (QPD). Florida Statute 280.17 specifies requirements for public depositors using a QPD to receive protection from loss for a public deposit account.

(2) Florida State Board of Administration (SBA) Florida PRIME government pool account. Rated AAAm by Standard & Poor's (highest rating available for a local government investment pool).

(3) Principal Invested reflects SBA balance only, as funds on deposit in Bank of America offset treasury fees and do not earn interest.

(4) SEI funds were liquidated in full on 11/17/22.

#### VALENCIA COLLEGE STATEMENT OF REVENUES, EXPENDITURES, AND OTHER CHANGES FISCAL YEAR 2023-2024 (through October 31, 2023)

			rrent Fund Restricted	Ca	mpus Stores	Other Auxiliary	En	Quasi dowments	s	cholarship	Ur	expended Plant		Debt Service
<u>REVENUES</u> Student Fees State Support Federal Support Gifts & Contracts Sales		\$	2,878,652 3,632,288 1,476,494 397,835	\$	- 1,152,178	\$ 30 150,000 261,301	\$	-	\$	1,971,789 7,625,380 41,904,223 831,546	\$	2,924,024 5,000,000	\$	-
Other Revenues Transfers from Other Funds					383,026	88,087		194,134		344 180,307		315,094		
TOTAL REVENUES		\$	8,385,270	\$	1,535,204	\$ 499,419	\$	194,134	\$	52,513,590	\$	8,239,117	\$	-
EXPENDITURES														
<b>Personnel Expenditures</b> Full Time Part Time Fringe Benefits		\$	850,924 1,262,731 351,359	\$	245,784 15,871 102,335	71,697 - 23,459	\$	-	\$	-	\$	-	\$	-
	Subtotal	\$	2,465,013	\$	363,990	\$ 95,156	\$	-	\$	-	\$	-	\$	
<u>Other Expenses</u> Travel Postage & Telephone Printing Repairs & Maintenance Rental & Insurance Utilities		\$	108,433 63,620 6,214	\$	1,403 29,285 4,962 36,560	\$ 3,730 21 11,155 654	\$		\$	-	\$	- 993,673	\$	
Services Materials & Supplies Cost of Goods Sold Scholarships & Waivers Transfers to Other Funds Other Expenses			801,101 610,260 3,102,572 179,871 89,397		16,460 23,191 499,631 82,088	24,515 178,273				51,187,942 436		441,319 1,768,127		
	Subtotal	\$	4,961,469	\$	693,580	\$ 218,348	\$	-	\$	51,188,378	\$	3,203,119	\$	
<u>Capital Outlay</u> Furniture & Equipment Architect & Engineering Serv General Construction	ices	\$	1,015,743	\$	12,518	\$ -	\$	-	\$	-	\$	559,419 (7,234)	\$	-
Renovation & Remodeling Land Leasehold Improvements			22,710									1,012,096		
Structures & Improvements	Subtotal	¢	1,038,453	¢	12,518	\$ 	\$		¢		¢	146,008	¢	
TOTAL EXPENDITURES	JUDIOI	<del>ه</del> \$	8,464,935	\$ \$	1,070,088	- 313,504				- 51,188,378		1,710,290 4,913,409		 
NET INCREASE (DECREA IN FUND BALANCE	ASE)	\$	(79,665)		465,116	\$ 185,915	\$	194,134	\$	1,325,211	\$	3,325,709	\$	-

#### VALENCIA COLLEGE BALANCE SHEET BY FUND FISCAL YEAR 2023-2024 (through October 31, 2023)

				Са	mpus Stores		Other Auxiliary	Quasi Endowments	S	cholarship	Unexpended Plant		5	Debt Service	Investment in Plant
\$	54,041,667 31,396,098	\$	13,291,410 2,037,663	\$	11,535,095 309,461	\$	7,031,017	\$ 10,611,282	\$	3,392,650 96,000	\$	27,860,921 21,998,461	\$	30,328	\$ -
	118,371 54,778 39,552,029 8,385,048		216,220		934,868 34,126			2,407,768				140,848			
	2,488,401														12,048,562 32,987,698 202,136,083 10,761,647 1,659,301 6,200,290 469,955
\$	136,036,393	\$	15,545,294	\$	12,813,551	\$	7,031,017	\$ 13,019,050	\$	3,488,650	\$	50,000,229	\$	30,328	\$266,263,536
\$	1,244,363 2,808,445 3,967,026 18,088,967 305,939 4,673,691 87,307,254 35,635,527 716,518 6,305,753 4,070,578 768,938	\$			150,533 123,948 1,720	\$	2,190	\$-	\$	-	\$	4,962 190,453	\$	-	\$ - 1,186,000 13,558,466
\$	165,893,000	\$	13,036,937	\$	276,200	\$	2,190	\$ 1,702,354	\$	-	\$	195,415	\$	-	\$ 14,744,466
\$	-,,	\$		\$		\$			\$		\$		\$		\$-
¢		\$		\$		¢			¢		¢		\$		251,519,069 \$251,519,069
\$														30,328	
	\$ \$ \$ \$ \$	\$ 1,244,363 \$ 1,244,363 \$ 1,244,363 \$ 1,244,363 \$ 1,244,363 \$ 1,244,363 \$ 1,244,363 \$ 2,808,445 3,967,026 18,088,967 305,939 4,673,691 87,307,254 35,635,527 716,518 6,305,753 4,070,578 4,070,578 768,938 \$ 165,893,000 \$ 10,061,705 (39,918,312) \$ (29,856,607)	Unrestricted       \$     54,041,667     \$       31,396,098     \$       118,371     54,778       39,552,029     8,385,048       2,488,401     \$       \$     136,036,393     \$       \$     1,244,363     \$       \$     1,244,363     \$       2,808,445     3,967,026     \$       18,088,967     305,939     4,673,691       87,307,254     35,635,527     716,518       6,305,753     4,070,578     768,938       \$     165,893,000     \$       \$     10,061,705     \$       \$     10,061,705     \$       \$     (29,856,607)     \$	Unrestricted     Restricted       \$     54,041,667 31,396,098     \$     13,291,410 2,037,663       118,371 54,778 39,552,029 8,385,048 2,488,401     216,220       \$     136,036,393     \$     15,545,294       \$     136,036,393     \$     15,545,294       \$     1,244,363     \$     62,733       \$     1,244,363     \$     62,733       \$     1,244,363     \$     62,733       \$     1,244,363     \$     62,733       \$     1,244,363     \$     62,733       \$     1,244,363     \$     62,733       \$     1,246,361     \$     62,733       \$     1,246,361     \$     62,733       \$     1,246,361     \$     62,733       \$     1,246,361     \$     12,974,204       \$     165,893,000     \$     13,036,937       \$     10,061,705     \$     2,331,188       (39,918,312)     177,169     \$	Unrestricted     Restricted     Car       \$     54,041,667 31,396,098     \$     13,291,410 2,037,663     \$       118,371 54,778 39,552,029 8,385,048 2,488,401     216,220     \$       \$     136,036,393     \$     15,545,294     \$       \$     136,036,393     \$     15,545,294     \$       \$     1,244,363     \$     62,733     \$       \$     1,244,363     \$     62,733     \$       \$     1,244,363     \$     62,733     \$       \$     1,244,363     \$     62,733     \$       \$     1,244,363     \$     62,733     \$       \$     1,244,363     \$     62,733     \$       \$     1,244,363     \$     62,733     \$       \$     1,244,363     \$     12,974,204     \$       \$     165,893,000     \$     13,036,937     \$       \$     10,061,705     \$     2,331,188     \$       \$     10,061,705     \$     2,508,356     \$ </td <td>Unrestricted     Restricted     Campus Stores       \$     54,041,667 31,396,098     \$     13,291,410 2,037,663     \$     11,535,095 309,461       \$     118,371 54,778 39,552,029 8,385,048     216,220     34,126       \$     136,036,393     \$     15,545,294     \$     12,813,551       \$     136,036,393     \$     15,545,294     \$     12,813,551       \$     1,244,363     \$     62,733     \$     150,533       \$     1,244,363     \$     62,733     \$     150,533       \$     1,244,363     \$     62,733     \$     150,533       \$     1,244,363     \$     62,733     \$     150,533       \$     1,244,363     \$     62,733     \$     150,533       \$     1,246,557     \$     \$     150,533       \$     1,707,578     \$     12,974,204     \$     123,948       \$     165,893,000     \$     13,036,937     \$     276,200       \$     10,061,705     \$</td> <td>Unrestricted     Restricted     Campus Stores       \$     54,041,667 31,396,098     \$     13,291,410 2,037,663     \$     11,535,095 309,461     \$       118,371 54,778 39,552,029 8,385,048 2,488,401     216,220     34,126     934,868     \$       \$     136,036,393     \$     15,545,294     \$     12,813,551     \$       \$     1,244,363     \$     62,733     \$     150,533     \$       \$     1,244,363     \$     62,733     \$     150,533     \$       \$     1,244,363     \$     62,733     \$     150,533     \$       \$     1,244,363     \$     62,733     \$     150,533     \$       \$     1,244,363     \$     62,733     \$     150,533     \$       \$     1,244,363     \$     62,733     \$     150,533     \$       \$     1,247,363     \$     62,733     \$     150,533     \$       \$     1,247,893     \$     12,974,204     \$     123,948     1,720 <td>Unrestricted     Restricted     Campus Stores     Auxiliary       \$     54,041,667 31,396,098     \$     13,291,410 2,037,663     \$     11,535,095 309,461     \$     7,031,017       \$     118,371 39,552,029 8,385,048     216,220     34,126     \$     7,031,017       \$     136,036,393     \$     15,545,294     \$     12,813,551     \$     7,031,017       \$     136,036,393     \$     15,545,294     \$     12,813,551     \$     7,031,017       \$     1,244,363     \$     62,733     \$     150,533     \$     7,031,017       \$     1,244,363     \$     62,733     \$     150,533     \$     7,031,017       \$     1,244,363     \$     62,733     \$     150,533     \$     2,190       \$     1,244,363     \$     62,733     \$     150,533     \$     2,190       \$     1,206,734     \$     1,207,4204     \$     123,948     \$     2,190       \$     165,893,000     \$     13,036,937&lt;</td><td>Unrestricted     Restricted     Campus Stores     Auxiliary     Endowments       \$     54,041,667     \$     13,291,410     \$     11,535,095     \$     7,031,017     \$     10,611,282       31,396,098     \$     2,037,663     \$     11,535,095     \$     7,031,017     \$     10,611,282       31,395,0202     39,552,029     \$     34,126     \$     7,031,017     \$     13,019,050       \$     136,036,393     \$     15,545,294     \$     12,813,551     \$     7,031,017     \$     13,019,050       \$     1,244,363     \$     62,733     \$     150,533     \$     7,031,017     \$     1,019,050       \$     1,244,363     \$     62,733     \$     150,533     \$     2,190     \$     -       \$     1,244,363     \$     62,733     \$     150,533     \$     2,190     \$     -       \$     1,244,363     \$     62,733     \$     150,533     \$     2,190     \$     1,702,</td><td>Unrestricted     Restricted     Campus Stores     Auxiliary     Endownents     Sa       \$     54,041,667     \$     13,291,410     \$     11,535,095     \$     7,031,017     \$ 10,611,282     \$       \$     118,371     2.037,663     \$     134,868     2,407,768     2,407,768     \$     2,407,768     \$     2,407,768     \$     2,407,768     \$     \$     2,407,768     \$     \$     2,407,768     \$     \$     \$     \$     2,407,768     \$</td><td>Unrestricted     Restricted     Campus Stores     Auxiliary     Endowments     Scholarship       \$     54,041,667 31,396,098     \$     13,291,410 2,037,663     \$     11,535,095 309,461     \$     7,031,017     \$ 10,611,282     \$     3,392,650 96,000       118,371     24,778     216,220     34,126     2,407,768     2,407,768     \$     3,488,650       \$     136,036,393     \$     15,545,294     \$     12,813,551     \$     7,031,017     \$ 13,019,050     \$     3,488,650       \$     1,244,363     \$     62,733     \$     150,533     \$     2,190     \$     \$     \$     \$       \$     1,244,363     \$     62,733     \$     150,533     \$     2,190     \$     \$     \$     \$       \$     1,244,363     \$     62,733     \$     150,533     \$     2,190     \$     \$     \$     \$       \$     1,244,363     \$     62,733     \$     150,533     \$     2,190     \$     1,702,354</td><td>Unrestricted     Restricted     Campus Stores     Auxiliary     Endowments     Scholarship       \$     54.041.667     \$     13.291.410     \$     11.535.095     \$     7.031.017     \$     10.611.282     \$     3.392.650     \$       \$     118.371     216.220     34.126     2.407.768     2.407.768     \$     2.407.768     \$     3.488.650     \$       \$     136.036.393     \$     15.545.294     \$     12.813.551     \$     7.031.017     \$     13.019.050     \$     3.488.650     \$       \$     1.244.363     \$     62.733     \$     150.533     \$     2.190     \$     -     \$     .     \$     .     \$     .     \$     .     \$     .     \$     .     \$     .     \$     .     \$     .     \$     .     .     \$     .     \$     .     .     .     \$     .     .     .     .     .     .     .     .     .     .</td><td>Unrestricted     Restricted     Campus Stores     Auxiliary     Endowments     Scholarship     Plant       \$     54,041,667     \$     13,291,410     \$     115,35,095     \$     7,031,017     \$ 10,611,282     \$     3,392,650     \$     27,890,921     21,998,461       934,868     934,868     934,868     2,407,768     2,407,768     140,848       \$     136,036,393     \$     15,545,294     \$     12,813,551     \$     7,031,017     \$ 13,019,050     \$     3,488,650     \$     50,000,229       \$     1,244,363     \$     62,733     \$     150,533     \$     2,190     \$     \$     \$     4,962       \$     1,244,363     \$     62,733     \$     150,533     \$     2,190     \$     \$     \$     4,962       \$     1,244,363     \$     62,733     \$     150,533     \$     2,190     \$     \$     \$     4,962       \$     1,247,204     \$     12,974,204     \$     123,948</td><td>Unrestricted     Restricted     Campus Stores     Auxiliary     Endowments     Scholarship     Plant     S       \$     54,041,667     \$     13,291,410     \$     11,535,095     \$     7,031,017     \$     10,611,282     \$     3,392,650     \$     27,860,921     \$       \$     118,371    </td><td>Unrestricted     Restricted     Campus Stores     Auxiliary     Endowments     Scholarship     Plant     Service       \$     54,041,667     \$     13,291,410     \$     115,35,095     \$     7,031,017     \$ 10,611,282     \$     33,96,000     \$ 27,860,921     \$     30,328       118,371     2,037,663     21,52,00     34,126     2,407,768     140,848     140,848       \$     136,096,393     \$     15,545,294     \$     12,813,551     \$     7,031,017     \$ 13,019,050     \$     3,488,650     \$     50,000,229     \$     30,328       \$     136,096,393     \$     15,545,294     \$     12,813,551     \$     7,031,017     \$ 13,019,050     \$     3,488,650     \$     50,000,229     \$     30,328       \$     1,244,363     \$     62,733     \$     150,533     \$     2,190     \$     \$     \$     \$     90,4653     \$     90,0453     \$     90,0453     \$     90,0453     \$     \$     90,4653     \$</td></td>	Unrestricted     Restricted     Campus Stores       \$     54,041,667 31,396,098     \$     13,291,410 2,037,663     \$     11,535,095 309,461       \$     118,371 54,778 39,552,029 8,385,048     216,220     34,126       \$     136,036,393     \$     15,545,294     \$     12,813,551       \$     136,036,393     \$     15,545,294     \$     12,813,551       \$     1,244,363     \$     62,733     \$     150,533       \$     1,244,363     \$     62,733     \$     150,533       \$     1,244,363     \$     62,733     \$     150,533       \$     1,244,363     \$     62,733     \$     150,533       \$     1,244,363     \$     62,733     \$     150,533       \$     1,246,557     \$     \$     150,533       \$     1,707,578     \$     12,974,204     \$     123,948       \$     165,893,000     \$     13,036,937     \$     276,200       \$     10,061,705     \$	Unrestricted     Restricted     Campus Stores       \$     54,041,667 31,396,098     \$     13,291,410 2,037,663     \$     11,535,095 309,461     \$       118,371 54,778 39,552,029 8,385,048 2,488,401     216,220     34,126     934,868     \$       \$     136,036,393     \$     15,545,294     \$     12,813,551     \$       \$     1,244,363     \$     62,733     \$     150,533     \$       \$     1,244,363     \$     62,733     \$     150,533     \$       \$     1,244,363     \$     62,733     \$     150,533     \$       \$     1,244,363     \$     62,733     \$     150,533     \$       \$     1,244,363     \$     62,733     \$     150,533     \$       \$     1,244,363     \$     62,733     \$     150,533     \$       \$     1,247,363     \$     62,733     \$     150,533     \$       \$     1,247,893     \$     12,974,204     \$     123,948     1,720 <td>Unrestricted     Restricted     Campus Stores     Auxiliary       \$     54,041,667 31,396,098     \$     13,291,410 2,037,663     \$     11,535,095 309,461     \$     7,031,017       \$     118,371 39,552,029 8,385,048     216,220     34,126     \$     7,031,017       \$     136,036,393     \$     15,545,294     \$     12,813,551     \$     7,031,017       \$     136,036,393     \$     15,545,294     \$     12,813,551     \$     7,031,017       \$     1,244,363     \$     62,733     \$     150,533     \$     7,031,017       \$     1,244,363     \$     62,733     \$     150,533     \$     7,031,017       \$     1,244,363     \$     62,733     \$     150,533     \$     2,190       \$     1,244,363     \$     62,733     \$     150,533     \$     2,190       \$     1,206,734     \$     1,207,4204     \$     123,948     \$     2,190       \$     165,893,000     \$     13,036,937&lt;</td> <td>Unrestricted     Restricted     Campus Stores     Auxiliary     Endowments       \$     54,041,667     \$     13,291,410     \$     11,535,095     \$     7,031,017     \$     10,611,282       31,396,098     \$     2,037,663     \$     11,535,095     \$     7,031,017     \$     10,611,282       31,395,0202     39,552,029     \$     34,126     \$     7,031,017     \$     13,019,050       \$     136,036,393     \$     15,545,294     \$     12,813,551     \$     7,031,017     \$     13,019,050       \$     1,244,363     \$     62,733     \$     150,533     \$     7,031,017     \$     1,019,050       \$     1,244,363     \$     62,733     \$     150,533     \$     2,190     \$     -       \$     1,244,363     \$     62,733     \$     150,533     \$     2,190     \$     -       \$     1,244,363     \$     62,733     \$     150,533     \$     2,190     \$     1,702,</td> <td>Unrestricted     Restricted     Campus Stores     Auxiliary     Endownents     Sa       \$     54,041,667     \$     13,291,410     \$     11,535,095     \$     7,031,017     \$ 10,611,282     \$       \$     118,371     2.037,663     \$     134,868     2,407,768     2,407,768     \$     2,407,768     \$     2,407,768     \$     2,407,768     \$     \$     2,407,768     \$     \$     2,407,768     \$     \$     \$     \$     2,407,768     \$</td> <td>Unrestricted     Restricted     Campus Stores     Auxiliary     Endowments     Scholarship       \$     54,041,667 31,396,098     \$     13,291,410 2,037,663     \$     11,535,095 309,461     \$     7,031,017     \$ 10,611,282     \$     3,392,650 96,000       118,371     24,778     216,220     34,126     2,407,768     2,407,768     \$     3,488,650       \$     136,036,393     \$     15,545,294     \$     12,813,551     \$     7,031,017     \$ 13,019,050     \$     3,488,650       \$     1,244,363     \$     62,733     \$     150,533     \$     2,190     \$     \$     \$     \$       \$     1,244,363     \$     62,733     \$     150,533     \$     2,190     \$     \$     \$     \$       \$     1,244,363     \$     62,733     \$     150,533     \$     2,190     \$     \$     \$     \$       \$     1,244,363     \$     62,733     \$     150,533     \$     2,190     \$     1,702,354</td> <td>Unrestricted     Restricted     Campus Stores     Auxiliary     Endowments     Scholarship       \$     54.041.667     \$     13.291.410     \$     11.535.095     \$     7.031.017     \$     10.611.282     \$     3.392.650     \$       \$     118.371     216.220     34.126     2.407.768     2.407.768     \$     2.407.768     \$     3.488.650     \$       \$     136.036.393     \$     15.545.294     \$     12.813.551     \$     7.031.017     \$     13.019.050     \$     3.488.650     \$       \$     1.244.363     \$     62.733     \$     150.533     \$     2.190     \$     -     \$     .     \$     .     \$     .     \$     .     \$     .     \$     .     \$     .     \$     .     \$     .     \$     .     .     \$     .     \$     .     .     .     \$     .     .     .     .     .     .     .     .     .     .</td> <td>Unrestricted     Restricted     Campus Stores     Auxiliary     Endowments     Scholarship     Plant       \$     54,041,667     \$     13,291,410     \$     115,35,095     \$     7,031,017     \$ 10,611,282     \$     3,392,650     \$     27,890,921     21,998,461       934,868     934,868     934,868     2,407,768     2,407,768     140,848       \$     136,036,393     \$     15,545,294     \$     12,813,551     \$     7,031,017     \$ 13,019,050     \$     3,488,650     \$     50,000,229       \$     1,244,363     \$     62,733     \$     150,533     \$     2,190     \$     \$     \$     4,962       \$     1,244,363     \$     62,733     \$     150,533     \$     2,190     \$     \$     \$     4,962       \$     1,244,363     \$     62,733     \$     150,533     \$     2,190     \$     \$     \$     4,962       \$     1,247,204     \$     12,974,204     \$     123,948</td> <td>Unrestricted     Restricted     Campus Stores     Auxiliary     Endowments     Scholarship     Plant     S       \$     54,041,667     \$     13,291,410     \$     11,535,095     \$     7,031,017     \$     10,611,282     \$     3,392,650     \$     27,860,921     \$       \$     118,371    </td> <td>Unrestricted     Restricted     Campus Stores     Auxiliary     Endowments     Scholarship     Plant     Service       \$     54,041,667     \$     13,291,410     \$     115,35,095     \$     7,031,017     \$ 10,611,282     \$     33,96,000     \$ 27,860,921     \$     30,328       118,371     2,037,663     21,52,00     34,126     2,407,768     140,848     140,848       \$     136,096,393     \$     15,545,294     \$     12,813,551     \$     7,031,017     \$ 13,019,050     \$     3,488,650     \$     50,000,229     \$     30,328       \$     136,096,393     \$     15,545,294     \$     12,813,551     \$     7,031,017     \$ 13,019,050     \$     3,488,650     \$     50,000,229     \$     30,328       \$     1,244,363     \$     62,733     \$     150,533     \$     2,190     \$     \$     \$     \$     90,4653     \$     90,0453     \$     90,0453     \$     90,0453     \$     \$     90,4653     \$</td>	Unrestricted     Restricted     Campus Stores     Auxiliary       \$     54,041,667 31,396,098     \$     13,291,410 2,037,663     \$     11,535,095 309,461     \$     7,031,017       \$     118,371 39,552,029 8,385,048     216,220     34,126     \$     7,031,017       \$     136,036,393     \$     15,545,294     \$     12,813,551     \$     7,031,017       \$     136,036,393     \$     15,545,294     \$     12,813,551     \$     7,031,017       \$     1,244,363     \$     62,733     \$     150,533     \$     7,031,017       \$     1,244,363     \$     62,733     \$     150,533     \$     7,031,017       \$     1,244,363     \$     62,733     \$     150,533     \$     2,190       \$     1,244,363     \$     62,733     \$     150,533     \$     2,190       \$     1,206,734     \$     1,207,4204     \$     123,948     \$     2,190       \$     165,893,000     \$     13,036,937<	Unrestricted     Restricted     Campus Stores     Auxiliary     Endowments       \$     54,041,667     \$     13,291,410     \$     11,535,095     \$     7,031,017     \$     10,611,282       31,396,098     \$     2,037,663     \$     11,535,095     \$     7,031,017     \$     10,611,282       31,395,0202     39,552,029     \$     34,126     \$     7,031,017     \$     13,019,050       \$     136,036,393     \$     15,545,294     \$     12,813,551     \$     7,031,017     \$     13,019,050       \$     1,244,363     \$     62,733     \$     150,533     \$     7,031,017     \$     1,019,050       \$     1,244,363     \$     62,733     \$     150,533     \$     2,190     \$     -       \$     1,244,363     \$     62,733     \$     150,533     \$     2,190     \$     -       \$     1,244,363     \$     62,733     \$     150,533     \$     2,190     \$     1,702,	Unrestricted     Restricted     Campus Stores     Auxiliary     Endownents     Sa       \$     54,041,667     \$     13,291,410     \$     11,535,095     \$     7,031,017     \$ 10,611,282     \$       \$     118,371     2.037,663     \$     134,868     2,407,768     2,407,768     \$     2,407,768     \$     2,407,768     \$     2,407,768     \$     \$     2,407,768     \$     \$     2,407,768     \$     \$     \$     \$     2,407,768     \$	Unrestricted     Restricted     Campus Stores     Auxiliary     Endowments     Scholarship       \$     54,041,667 31,396,098     \$     13,291,410 2,037,663     \$     11,535,095 309,461     \$     7,031,017     \$ 10,611,282     \$     3,392,650 96,000       118,371     24,778     216,220     34,126     2,407,768     2,407,768     \$     3,488,650       \$     136,036,393     \$     15,545,294     \$     12,813,551     \$     7,031,017     \$ 13,019,050     \$     3,488,650       \$     1,244,363     \$     62,733     \$     150,533     \$     2,190     \$     \$     \$     \$       \$     1,244,363     \$     62,733     \$     150,533     \$     2,190     \$     \$     \$     \$       \$     1,244,363     \$     62,733     \$     150,533     \$     2,190     \$     \$     \$     \$       \$     1,244,363     \$     62,733     \$     150,533     \$     2,190     \$     1,702,354	Unrestricted     Restricted     Campus Stores     Auxiliary     Endowments     Scholarship       \$     54.041.667     \$     13.291.410     \$     11.535.095     \$     7.031.017     \$     10.611.282     \$     3.392.650     \$       \$     118.371     216.220     34.126     2.407.768     2.407.768     \$     2.407.768     \$     3.488.650     \$       \$     136.036.393     \$     15.545.294     \$     12.813.551     \$     7.031.017     \$     13.019.050     \$     3.488.650     \$       \$     1.244.363     \$     62.733     \$     150.533     \$     2.190     \$     -     \$     .     \$     .     \$     .     \$     .     \$     .     \$     .     \$     .     \$     .     \$     .     \$     .     .     \$     .     \$     .     .     .     \$     .     .     .     .     .     .     .     .     .     .	Unrestricted     Restricted     Campus Stores     Auxiliary     Endowments     Scholarship     Plant       \$     54,041,667     \$     13,291,410     \$     115,35,095     \$     7,031,017     \$ 10,611,282     \$     3,392,650     \$     27,890,921     21,998,461       934,868     934,868     934,868     2,407,768     2,407,768     140,848       \$     136,036,393     \$     15,545,294     \$     12,813,551     \$     7,031,017     \$ 13,019,050     \$     3,488,650     \$     50,000,229       \$     1,244,363     \$     62,733     \$     150,533     \$     2,190     \$     \$     \$     4,962       \$     1,244,363     \$     62,733     \$     150,533     \$     2,190     \$     \$     \$     4,962       \$     1,244,363     \$     62,733     \$     150,533     \$     2,190     \$     \$     \$     4,962       \$     1,247,204     \$     12,974,204     \$     123,948	Unrestricted     Restricted     Campus Stores     Auxiliary     Endowments     Scholarship     Plant     S       \$     54,041,667     \$     13,291,410     \$     11,535,095     \$     7,031,017     \$     10,611,282     \$     3,392,650     \$     27,860,921     \$       \$     118,371	Unrestricted     Restricted     Campus Stores     Auxiliary     Endowments     Scholarship     Plant     Service       \$     54,041,667     \$     13,291,410     \$     115,35,095     \$     7,031,017     \$ 10,611,282     \$     33,96,000     \$ 27,860,921     \$     30,328       118,371     2,037,663     21,52,00     34,126     2,407,768     140,848     140,848       \$     136,096,393     \$     15,545,294     \$     12,813,551     \$     7,031,017     \$ 13,019,050     \$     3,488,650     \$     50,000,229     \$     30,328       \$     136,096,393     \$     15,545,294     \$     12,813,551     \$     7,031,017     \$ 13,019,050     \$     3,488,650     \$     50,000,229     \$     30,328       \$     1,244,363     \$     62,733     \$     150,533     \$     2,190     \$     \$     \$     \$     90,4653     \$     90,0453     \$     90,0453     \$     90,0453     \$     \$     90,4653     \$