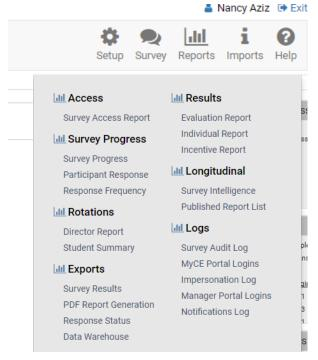
Student Feedback on Instruction (SFI)- CoursEval

Tips for Running Reports



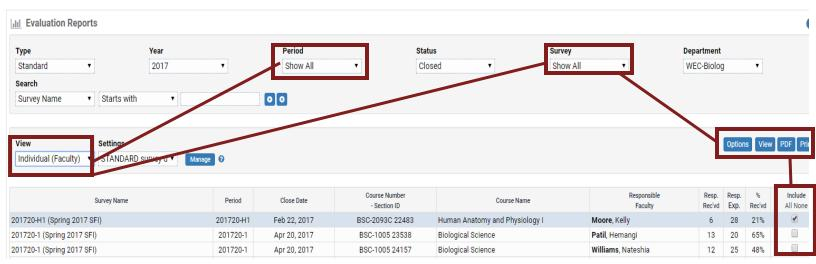
➤ There are two ways to run SFI Reports **by Faculty Name** to Access Results over Several Semesters

Faculty Login: http://tiny.cc/CoursEval_Faculty

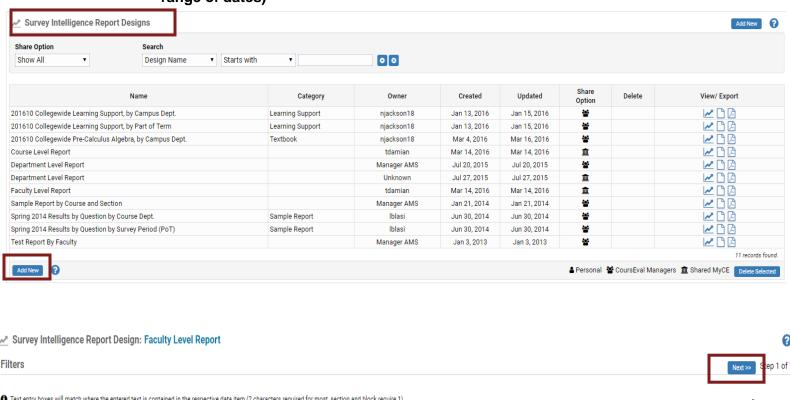
Student Login: http://tiny.cc/CourEval_Student

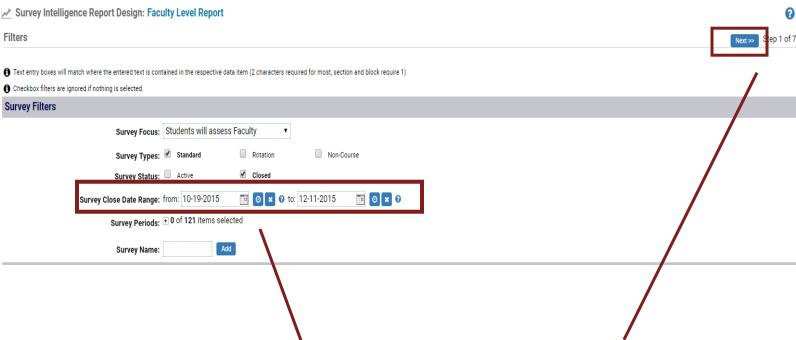
I) Standard Reporting Tool (allows you to pull multiple reports).

*Note: Make sure to set your filters to the correct "timeframe" and the "view" should be set to "individual faculty"



II) Survey Intelligence (allows you to select specific questions for example or a range of dates)





Note: It is important to put the date range in order and to follow the steps, click "Next" button.

Note: The last step before you run the report will let you "save" the report to use it again.

Survey Intelligence Report Design: Faculty Level Report

Save Settings

Share Options:
Appreciations Run Report Design: Faculty Level Report

Category:

Save As New

Filters Surveys Questions Appreciations Report Options Run Report Design: Save Settings Cut

- Please see the detailed steps that follow for using "Survey Intelligence" reporting
 tools. These tools will allow you to pull faculty reports over a range of dates. You can also
 create and save your report designs to use again. Consider also you can create a report
 that pulls specific questions and examines the results over time. The reports can be viewed
 on screen, in Excel, or in PDF. Please contact participate@valenciacollege.edu for further
 questions.
- Need more resources and training material?
 http://valenciacollege.edu/academic-affairs/institutional-effectivenss-planning.institutional-assessment/saicc/ResourcesforUsers.cfm
- 90 second video for deans on running reports: https://www.youtube.com/watch?v=Ubnu5bNgkmc
- Customized Webinars led by the company can be requested through Institutional Assessment or requested directly from the company here: http://course-evaluation.com/webinars-2-2/

Updated: February 2018